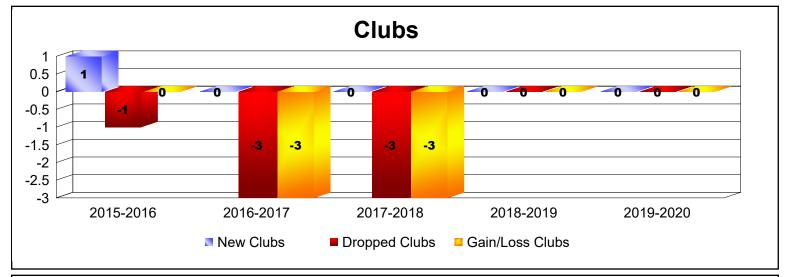
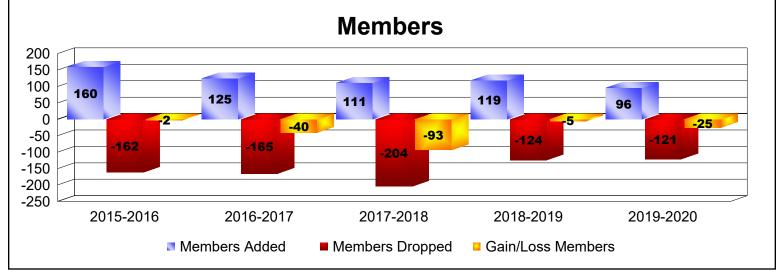
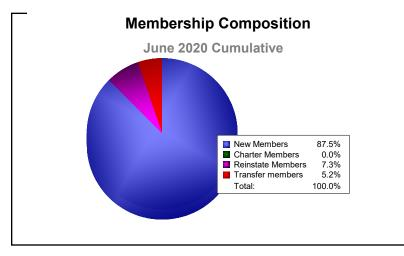
District 36 O

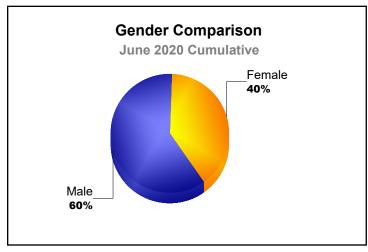
As of June 2020 Cumulative

Year	New Clubs	Dropped Clubs	Gain/ Loss Clubs	New Members	Charter Members	Reinstate Members	Transfer Members	Total Member Added	Total Members Dropped	Gain/ Loss Members
2015-2016	1	-1	0	113	27	9	11	160	-162	-2
2016-2017	0	-3	-3	113	1	7	4	125	-165	-40
2017-2018	0	-3	-3	97	0	2	12	111	-204	-93
2018-2019	0	0	0	100	1	14	4	119	-124	-5
2019-2020	0	0	0	84	0	7	5	96	-121	-25
Average	0	-1	-1	101	6	8	7	122	-155	-33









MBR0065 Page 1 of 1 7/7/2020 3:39:35AM